





Inspired by the emerging fashion of modern Australasia our Caroma Collection represents the best of Caroma's leadership in bathroom and kitchen design and is sure to make a statement in any home.

Creating your own home has always been part of the New Zealand dream; the opportunity to design a unique space that both complements and elevates your individual style. The Caroma Collection will provide you the freedom to create your dream bathroom or kitchen; one that enables an experience of personal luxury through customising key design elements and durable colour finishes.

The collection proudly represents fashionable Australasian styles, made from the highest quality materials and incorporates the latest in sustainable innovations.

"Combining the aesthetic appeal of the stunning Liano II and Urbane II bathroom collections, this new **Kitchen Mixer Tap Collection** is the perfect balance of design and functionality. Available in multiple functions and a varied colour palette, this collection can be tailored to let your personal expression and culinary passion shine."



Caroma Industrial Designer



Caroma Industrial Designer



## KITCHEN MIXER TAP COLLECTION

LIANO II & URBANE II

#### Created with *flexibility* in mind...

Design and functionality come together in the first extensive range of kitchen mixer taps from Caroma.

- Available in 2 distinguishable styles, 3 functional types,
   5 different colour finishes
- Interchangeable handle options across the range
- Cool Start Design saves energy by eliminating unnecessary hot water activation
- Multiple outlet rotation locks for installation flexibility
- Match with the Liano II or Urbane II bathroom tapware collections

# GET Creative WITH CAROMA COLOUR KITCHEN MIXER TAPS

Select your style




LIANO II

**URBANE II** 

# Select your function & finish

**FUNCTIONALITY** 





#### **COLOUR FINISHES**





NICKEL







CHROME



## Kitchen mixer taps

Embracing a distinctly modern Australasian style, the Caroma Colour Kitchen Mixer Tap Collection is a combination of functional and design unity.

Environmentally friendly, durable and hard wearing our premium PVD\* finish comes with a 5 year warranty.

All mixers have a water efficient WELS 5 star flow rate (6L/min) with an optional ultra-water efficient WELS 6 star (4.5L/min) flow.

#### Kitchen Mixer Tap Collection is available in 5 finishes:

- Chrome
- Matte Black
- PVD Brushed Brass
- PVD Gunmetal
- PVD Brushed Nickel























<sup>\*</sup>PVD stands for Physical Vapour Deposition, for more information visit caroma.co.nz

## **Features**

#### Interchangeable handles

Mix and match your mixer tap. Personalise by pairing the tapware with either the Liano II or Urbane II handle, sold separately.

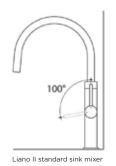


#### Cool Start Design

With energy efficient Cool Start design, only cold water flows initially, so your pipes are not filled with hot water unnecessarily. Only when you deliberately move the lever to the left does hot water get added.







#### Multiple lock rotations

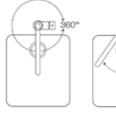
First-in-market to offer multiple outlet rotation locks for installation flexibility when used with single or double-bowl kitchen sinks.

#### Outlet rotation can set to:

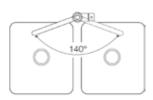
Standard Mixer Taps, 70°, 140° or 360° rotation angles (single and double bowl)

Pull-out Mixer Taps 70° or 140° rotation angles (single and double bowl)

Pull-Down Mixer Taps 140° rotation angle (double bowl)







#### Pull-out & Pull-down added features

#### **Pull-out**

Pull out hose with spring load retraction

#### **Pull-down**

2 function spray options: aerated flow and veggie spray

Magnetic spray docking







MATTE BLACK express your colourful personality Express your individual design personality with Liano II and Urbane II. Both elegant styles feature a highly durable, palette of 5 beautiful colour finishes, allowing you to customise your kitchen with your unique style and taste. CAROMA





#### Liano II Kitchen Mixer Tap

- 96379C56A
- 96379B56A
- 96379BB56A
- 96379BN56A
- 96379GM56A



#### Liano II Pull-Out Kitchen Mixer Tap

- 96380C56A
- 96380B56A
- 96380BB56A
- 96380BN56A
- 96380GM56A



#### Urbane II Kitchen Mixer Tap

- 99671C56A
- 99671B56A
- 99671BB56A
- 99671BN56A
- 99671GM56A



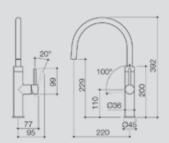
#### Urbane II Pull-Out Kitchen Mixer Tap

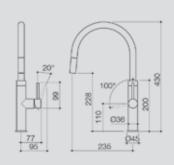
- 99672C56A
- 99672B56A
- 99672BB56A
- 99672BN56A
- 99672GM56A

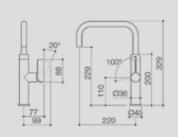


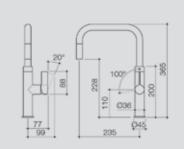
Liano II Pull-Down Kitchen Mixer Tap

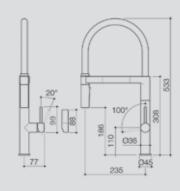
- 96381C56A
- 96381B56A
- 96381BB56A
- 96381BN56A
  - 96381GM56A















#### Liano II Handle (Spare)

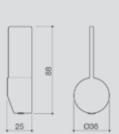
96382C

96382B

96382BB

96382BN

96382GM





#### **Urbane II Handle** (Spare)

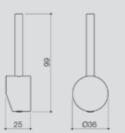
99673C

9673B

99673BB

99673BN

99673GM







caroma.co.nz

Phone: 0800 804 222

Please note: While every effort is made to ensure that the details in this brochure were correct at the time of printing, Methyen reserves the right to alter specifications or product from that shown.

## **METHYEN**

methven.com

Phone: 0800 804 222



MELS LOW PRESSURE 4★ 7L/MIN

MELS MAINS PRESSURE 4★ 7L/MIN















0★ (as supplied) 5★ 5.5L/MIN (optional) **MELS MAINS PRESSURE** 

#### **WAKU SINK MIXER**

CHROME > MAKCP

#### **CLIDE SINK MIXER**

#### **CLIDE SINK MIXER**

**MATTE BLACK > GLKBK** 

**MELS MAINS PRESSURE** 

(DZB)

0★ (as supplied) 5★ 5.5L/MIN (optional)

(3eo.)

(; W

#### **BLAZE SINK MIXER**

CHBOME > BLKCP

(₹ W

**WELS MAINS PRESSURE** 

DZB)

0★ (as supplied) 5★ 6L/MIN (optional)

(3eo.)





WELS MAINS PRESSURE

**WATTE BLACK > BLKBK** 

(DZB)

0★ (as supplied) 5★ 6L/MIN (optional)

( } W





















**WATTE BLACK > WAKBK** 

MELS LOW PRESSURE 4★ 7L/MIN

**WAIPORI SINK MIXER** 

MELS MAINS PRESSURE 4★ 6.5L/MIN



## Sink Mixers

of easy one-handed temperature and flow control. kitchen and laundry sinks. With the convenience Single-lever mixers with a taller spout to suit both





#### **WAIPORI SINK MIXER**

WELS LOW PRESSURE 4★ 7L/MIN MELS MAINS PRESSURE 4★ 6.5L/MIN





CHROME > WAKCP







MELS MAINS PRESSURE 4★ 7.5L/MIN



**MATTE BLACK > AOKBK** 

**AIO SINK MIXER** 









MELS MAINS PRESSURE 4★ 7.5L/MIN



CHROME > AOKCP

**AIO SINK MIXER** 













of easy one-handed temperature and flow control. kitchen and laundry sinks. With the convenience Single-lever mixers with a taller spout to suit both



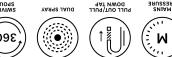


#### **GASTON PULL DOWN SINK MIXER**

MELS MAINS PRESSURE 4★ 6.5L/MIN

MATTE BLACK ACCENT GAKBK











WELS MAINS PRESSURE 4★ 6.5L/MIN

**GASTON PULL DOWN SINK MIXER** 



CHROME GAKCP





MINIMALIST METRO PULL OUT SINK MIXER

AAT NWOD

MELS MAINS PRESSURE 4★ 7L/MIN

СНВОМЕ ММКМЬОСЬ

































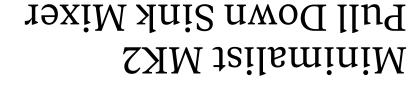
**BENZHED NICKET > WNKGNDDNK** 

WELS MAINS PRESSURE 4★ 7.5L/MIN

MINIMALIST MK2 PULL DOWN SINK MIXER







Minimalist MK2 brings enduring sophistication to every space.







MINIMALIST MK2 PULL DOWN SINK MIXER

WELS MAINS PRESSURE 4★ 7.5L/MIN

**WATTE BLACK > MUKGNPDBK** 













MINIMALIST MK2 PULL DOWN SINK MIXER



WELS MAINS PRESSURE 4★ 7.5L/MIN

CHBOME > MNKGNDDCD

















Minimalist MK2 brings enduring sophistication to every space.







#### MINIMALIST MK2 GOOSENECK SINK MIXER

MELS LOW PRESSURE 5★ 5L/MIN WELS MAINS PRESSURE 4★ 7.5L/MIN

CHROME > MNKGNCP

#### MINIMALIST MK2 GOOSENECK SINK MIXER

WELS MAINS PRESSURE 4★ 7.5L/MIN

MELS LOW PRESSURE 5★ 5L/MIN

**BBN3HED NICKET > WNKGNNK** 

MINIMALIST MK2 GOOSENECK SINK MIXER

MELS LOW PRESSURE 5★ 5L/MIN

WELS MAINS PRESSURE 4★ 7.5L/MIN

**MATTE BLACK > MNKGNBK** 







#### Icons Menu



YARAS JAUG

CONTROL WATER DIRECTION

BRASS BRASS















SWIVEL





PULL OUT/PULL AAT NWOD



## Contents

6		Sink Mixers
9	MK2 Pull Down Sink Mixer	teilsminiM
9	MK2 Gooseneck Sink Mixer	tsilsminiM



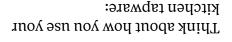
#### - HIGH AS FOM: 3. CONSIDER YOUR SPOUT HEIGHT

and makes filling large pots much easier. High spout - Gives a more contemporary look

or window above the sink. premium, such as when you have a cabinet Low spout - Is great when space is at a

#### 4. WHAT ABOUT A FULL-OUT SPOUT:

pans or rinsing down the sink. handy for cleaning vegetables, rinsing pots and increased flexibility and manoeuvrability - very out towards the sink on a flexible hose, giving This is a feature where the spout head pulls



combination of features. all the facts will help you choose the right hands or even watering your plants. Considering dishes, rinsing dishes, making drinks, washing use it for. For example, food preparation, washing important to think about the everyday tasks you your current mixer is in need of replacement, it's part of a renovation, new build or simply because Whether you're looking to buy kitchen tapware as

#### Choosing the right kitchen tap:

#### (BENCH) OR WALL MOUNTED: TYPE - DO YOU WANT IT DECK CONSIDER THE MOUNTING

kitchen sink placement. look and gives you greater flexibility for Deck mounted - Is a more contemporary

wall-mounted kitchen tap. is more cost effective if you're replacing an old Wall mounted - Gives a more classic look and

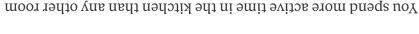
#### CONTROL YOUR KITCHEN TAP: CONSIDER HOW YOU WANT TO

handed operation. Mixers - Contemporary look and simple single

position the handle at either the front or side. have deck mounted mixers that allow you to positioned on the side, front or top? Methven Also, if you prefer a mixer do you want the handle

water individually. allowing you to control the cold and hot Separate handles - The classic look,

# Your kitchen, sme the heart of your home



so it's important to select the tapware that's right for you.



## IMPORTANT: КИОМ YOUR WATER PRESSURE.



When choosing your showers and tapware it is important to know what water pressure your home has. New Zealand homes have three different types:

- · Mains
- Nnedual
- Ednal Low

While most Methven products are designed to operate on all pressure installations, some products require mains pressure to operate effectively.

#### 2. LOOK FOR THE ICON THAT CORRESPONDS TO YOUR PRESSURE:

The operating pressure on each product is clearly labelled using the following icons:



MAINS PRESSURE.

Operates on mains pressure installations above 150kPa.



ALL PRESSURE.

Operates on all
pressure installations
above 35kPa; this is

mains or unequal.

### 1. HOW TO CHECK YOUR WATER PRESSURE:

If you have...

#### Electric Water Heaters (Hot Water Cylinders)

Check the label on cylinder, and look for the words mains pressure or low means you have unequal or Equal Low pressure.

## Gas Water Heaters & Heat Pump Hot Water Heaters You will have mains pressure.

Solar Water Heaters &
 Tank Water Supply
 These can vary
 considerably, so check

with your plumber.

Again, if you're unsure ask your plumber.

